

Product **Specification**

West 4400 1/4 DIN Profiler Controller



The West 4400 is a powerful Programmer, packed with innovative features to control complex processes. Metal treatment and environmental chambers are typical applications for the 4400.

- Free-form programming
- Delayed start
- Auto Hold
- Modbus & ASCII comms
- Program End/Run relay
- Power fail recovery
- Self-tuning algorithms
- PC support software



Technical Data

Features

Control Types Auto/Manual

Output Configuration
Alarm 1 & 2 Types

Human Interface

PC Configuration **Profiles**

Number of programs

Auto Hold EOP Relay Delayed start

Real Time Clock Option

Input

Thermocouple

RTD

DC Linear Impedance

Accuracy Sampling

Sensor Break Detection

Outputs & Options

Control & Alarm Relays

Control SSR Outputs Control DC Outputs Retransmit Outputs Event Output Option

Remote Program Ctrl Communications

Operating & Environmental

Temperature & RH
Power Supply
Front Panel Protection
Approvals and Certification

Full PID with Pre, Self or Manual Tuning. Heat, Heat & Cool or Valve Motor applications

Selectable from front panel, with bumpless transfer

Up to 3 total. Max 2 for control (Heat & Cool), max 2 for Alarms, max 1 for retransmit PV or SP Process high, process low, SP deviation, band, logical OR and hysteresis. Also 1 loop alarm 6 buttons, 13mm & 10mm high LED's, 8 digit message display, plus status LED indicators Off-line configuration, profile editing & tracker, via config socket (comms option not required)

8, each with 16 free-form segments (Ramp/Dwell/Join/Repeat/End). Max seg. length 99 hrs 59 mins

Fully programmable. Holds program if PV is outside of specified hold band.

Fitted as standard. Indicates program running or program ended.

Max 99 hours 59mins delay from initiation to program start

Allows programmed start on specific days, and intelligent power fail recovery

J, K, R, S, T, B, L, & N.

3 Wire PT100, 50Ω per lead maximum (balanced)

0-20/4-20mA, 0-50/10-50mV, 0-5/1-5/0-10/2-10V. Scaleable -1999 to 9999, dec point available

>100M Ω for Thermocouple and mV ranges, 47K Ω for V ranges and 4.7 Ω for mA ranges

+/- 0.25% of input span +/- 1 LSD (T/C CJC better than 0.7°C)

4 per second, 14 bit resolution approximately

<2 secs (except zero based DC ranges), control O/P's turn off, *high alarms activate (*low for RTD)

Contacts SPDT 2Amp resistive at 240V AC, >500,000 operations (EOP relay 5A 240V >100,000)

Drive capability >4.3V DC in 250 Ω (10V 500 Ω version available)

0-20/4-20mA into 500 Ω max, 0-10/0-5V into 500 Ω min. Accuracy typically +/- 0.5% 0-20/4-20mA into 500 Ω max, 0-10/0-5V into 500 Ω min. Accuracy typically +/- 0.25% 4 program segment event relays, contacts SPST 5Amp resistive at 240V AC, >100,000 progrations

Volt-free/TTL inputs for Run/Hold, Abort, X60 (mins/secs) and program selection.

2 Wire RS485, 1200 to 9600 Baud, West ASCII and Modbus (selectable)

0 to 55°C (-20 to 80°C storage), 20% to 95%RH non-condensing

100 to 240V 50/60Hz 7.5VA (optional 20 to 50V AC 7.5VA/22 to 65V DC 4W)

IEC IP66 (Behind panel protection is IP20)

CE, UL & ULc

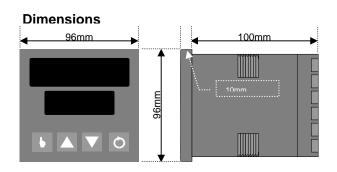


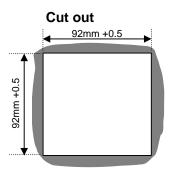
West Instruments

The Hyde Business Park Brighton BN2 4JU, UK

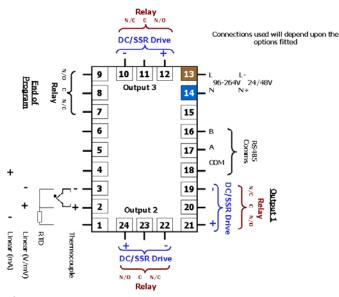
Tel: +44 (0) 1273 606271 Fax: +44 (0) 1273 609990 e-mail: info@westinstruments.com

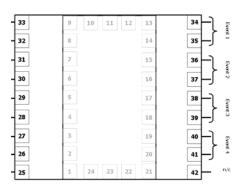
Web: www.westinstruments.com

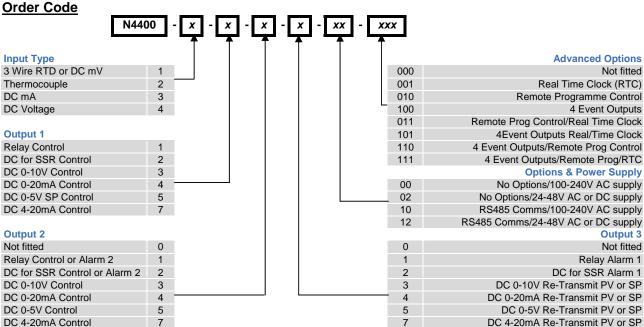




Connection Details







In accordance with our policy of continuous improvement, we reserve the right to change specifications from those shown in this document.

4400 Spec Sheet - 08/03



